SWITCHMODE TM Power Rectifiers

... designed for use in switching power supplies, inverters and as free wheeling diodes, these state—of—the—art devices have the following features:

- Ultrafast 25, 50 and 75 Nanosecond Recovery Times
- 175°C Operating Junction Temperature
- Low Forward Voltage
- · Low Leakage Current
- · High Temperature Glass Passivated Junction
- · Reverse Voltage to 600 Volts

Mechanical Characteristics:

- · Case: Epoxy, Molded
- Weight: 1.1 gram (approximately)
- Finish: All External Surfaces Corrosion Resistant and Terminal Leads are Readily Solderable
- Lead and Mounting Surface Temperature for Soldering Purposes: 220°C Max. for 10 Seconds, 1/16" from case
- Shipped in plastic bags, 5,000 per bag
- Available Tape and Reeled, 1500 per reel, by adding a "RL" suffix to the part number
- · Polarity: Cathode indicated by Polarity Band
- Marking: U420, U460



35

25

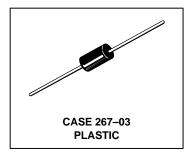
25

tfr

MUR420 MUR460

MUR420 and MUR460 are Motorola Preferred Devices

ULTRAFAST RECTIFIERS 4.0 AMPERES 200-600 VOLTS



MAXIMUM RATINGS

		М		
Rating	Symbol	420	460	Unit
Peak Repetitive Reverse Voltage Working Peak Reverse Voltage DC Blocking Voltage	VRRM VRWM VR	200	600	Volts
Average Rectified Forward Current (Square Wave) (Mounting Method #3 Per Note 1)	lF(AV)	4.0 @ T _A = 80°C	4.0 @ T _A = 40°C	Amps
Nonrepetitive Peak Surge Current (Surge applied at rated load conditions, half wave, single phase, 60 Hz)	IFSM	125	70	Amps
Operating Junction Temperature and Storage Temperature	TJ, T _{Stg}	– 65 to +175		°C

THERMAL CHARACTERISTICS

Maximum Thermal Resistance, Junction to Ambient	$R_{\theta JA}$	See Note 1		°C/W
ELECTRICAL CHARACTERISTICS				
Maximum Instantaneous Forward Voltage (1) ($i_F = 3.0 \text{ Amps}$, $T_J = 150^{\circ}\text{C}$) ($i_F = 3.0 \text{ Amps}$, $T_J = 25^{\circ}\text{C}$) ($i_F = 4.0 \text{ Amps}$, $T_J = 25^{\circ}\text{C}$)	VF	0.710 0.875 0.890	1.05 1.25 1.28	Volts
Maximum Instantaneous Reverse Current (1) (Rated dc Voltage, T _J = 150°C) (Rated dc Voltage, T _J = 25°C)	i _R	150 5.0	250 10	μА
Maximum Reverse Recovery Time	t _{rr}			ns

(I_F = 1.0 A, di/dt = 100 A/μs, Recovery to 1.0 V)
(1) Pulse Test: Pulse Width = 300 μs, Duty Cycle ≤ 2.0%.

 $(I_F = 0.5 \text{ Amp}, I_R = 1.0 \text{ Amp}, I_{REC} = 0.25 \text{ Amp})$

SWITCHMODE is a trademark of Motorola, Inc.

 $(I_F = 1.0 \text{ Amp}, \text{ di/dt} = 50 \text{ Amp/}\mu\text{s})$

Maximum Forward Recovery Time

Preferred devices are Motorola recommended choices for future use and best overall value.





75

50

50

ns

MUR420

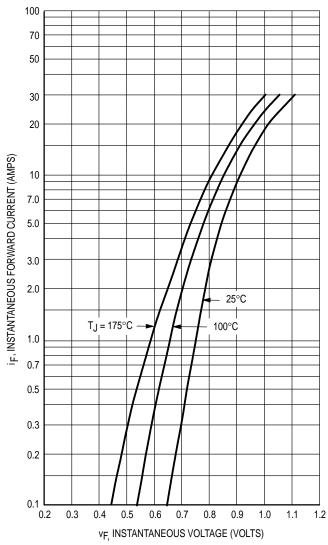


Figure 1. Typical Forward Voltage

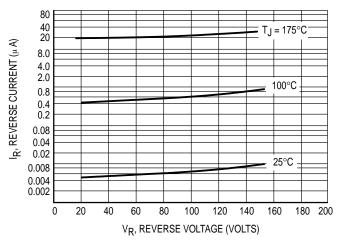


Figure 2. Typical Reverse Current

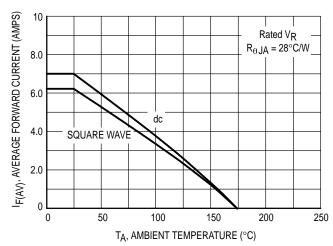


Figure 3. Current Derating (Mounting Method #3 Per Note 1)

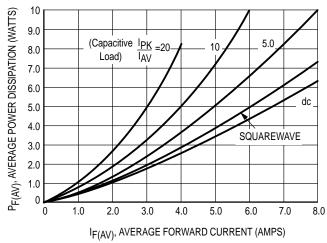


Figure 4. Power Dissipation

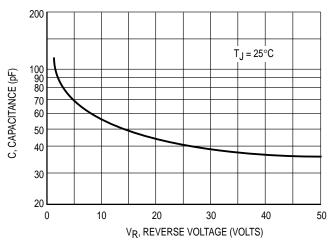


Figure 5. Typical Capacitance

Rectifier Device Data

www.DataSheet4U.com MUR420 MUR460

MUR460

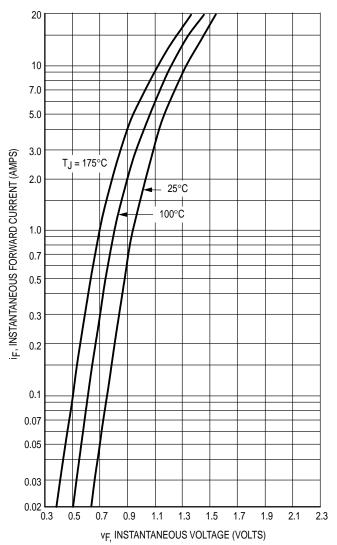


Figure 6. Typical Forward Voltage

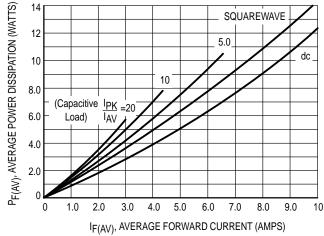


Figure 9. Power Dissipation

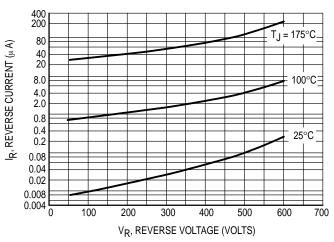


Figure 7. Typical Reverse Current

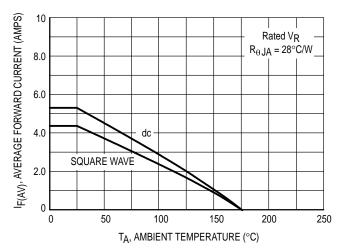


Figure 8. Current Derating (Mounting Method #3 Per Note 1)

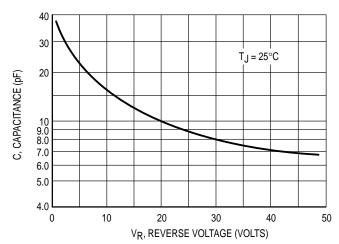


Figure 10. Typical Capacitance

NOTE 1 — AMBIENT MOUNTING DATA

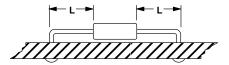
Data shown for thermal resistance junction–to–ambient $(R_{\theta}J_A)$ for the mountings shown is to be used as typical guideline values for preliminary engineering or in case the tie point temperature cannot be measured.

TYPICAL VALUES FOR $R_{\theta \mbox{\scriptsize JA}}$ IN STILL AIR

Mounti	ng	Lead Length, L (IN)				
Metho	d	1/8	1/4	1/2	3/4	Units
1		50	51	53	55	°C/W
2	$R_{\theta JA}$	58	59	61	63	°C/W
3			2	°C/W		

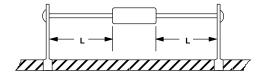
MOUNTING METHOD 1

P.C. Board Where Available Copper Surface area is small.



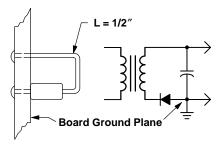
MOUNTING METHOD 2

Vector Push-In Terminals T-28

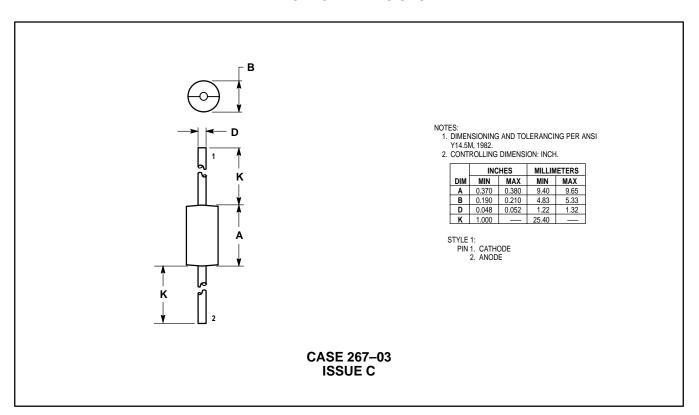


MOUNTING METHOD 3

P.C. Board with 1–1/2" x 1–1/2" Copper Surface



PACKAGE DIMENSIONS



Motorola reserves the right to make changes without further notice to any products herein. Motorola makes no warranty, representation or guarantee regarding the suitability of its products for any particular purpose, nor does Motorola assume any liability arising out of the application or use of any product or circuit, and specifically disclaims any and all liability, including without limitation consequential or incidental damages. "Typical" parameters which may be provided in Motorola data sheets and/or specifications can and do vary in different applications and actual performance may vary over time. All operating parameters, including "Typicals" must be validated for each customer application by customer's technical experts. Motorola does not convey any license under its patent rights nor the rights of others. Motorola products are not designed, intended, or authorized for use as components in systems intended for surgical implant into the body, or other applications intended to support or sustain life, or for any other application in which the failure of the Motorola product could create a situation where personal injury or death may occur. Should Buyer purchase or use Motorola products for any such unintended or unauthorized application, Buyer shall indemnify and hold Motorola and its officers, employees, subsidiaries, affiliates, and distributors harmless against all claims, costs, damages, and expenses, and reasonable attorney fees arising out of, directly or indirectly, any claim of personal injury or death associated with such unintended or unauthorized use, even if such claim alleges that Motorola was negligent regarding the design or manufacture of the part. Motorola and are registered trademarks of Motorola, Inc. Motorola, Inc. is an Equal Opportunity/Affirmative Action Employer.

Mfax is a trademark of Motorola, Inc.

How to reach us:

USA/EUROPE/Locations Not Listed: Motorola Literature Distribution; P.O. Box 5405, Denver, Colorado 80217. 1–303–675–2140 or 1–800–441–2447 JAPAN: Nippon Motorola Ltd.: SPD, Strategic Planning Office, 4–32–1, Nishi–Gotanda, Shinagawa–ku, Tokyo 141, Japan. 81–3–5487–8488

Customer Focus Center: 1-800-521-6274

Mfax™: RMFAX0@email.sps.mot.com - TOUCHTONE 1-602-244-6609

Motorola Fax Back System - US & Canada ONLY 1-800-774-1848

- http://sps.motorola.com/mfax/

ASIA/PACIFIC: Motorola Semiconductors H.K. Ltd.; 8B Tai Ping Industrial Park, 51 Ting Kok Road, Tai Po, N.T., Hong Kong. 852–26629298

HOME PAGE: http://motorola.com/sps/



www.DataMure20/Dcom